

### Presented by Government of Uttar Pradesh

8<sup>th</sup> April 2019







### Structure of Presentation

Advantage Uttar Pradesh

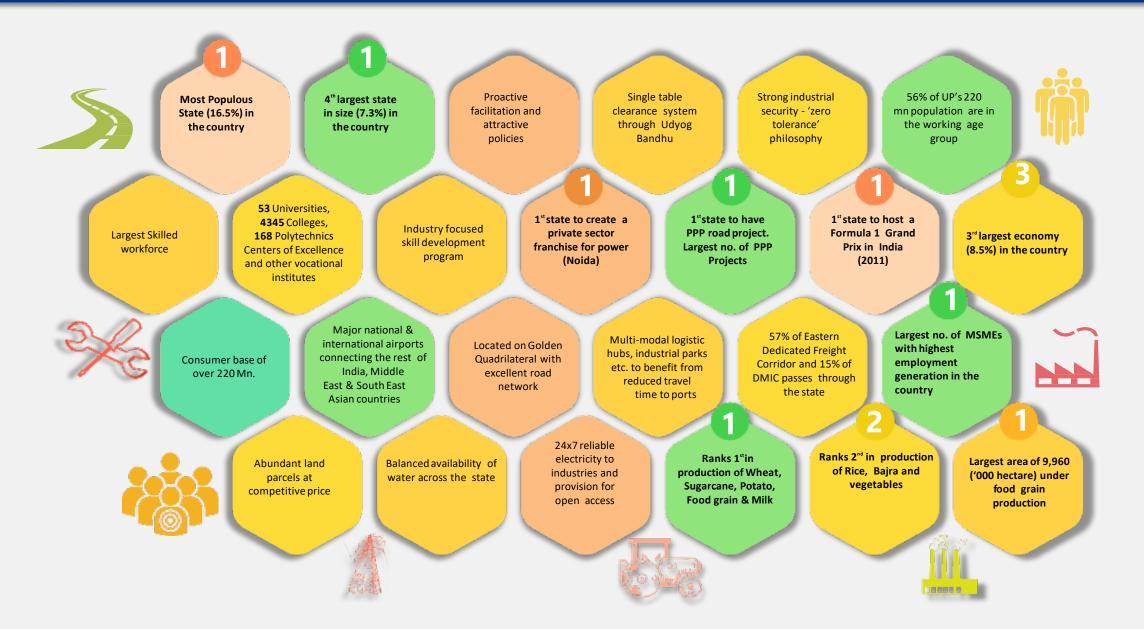
Major Policies

Electronics System Design & Manufacturing sector Overview Advantage Uttar Pradesh

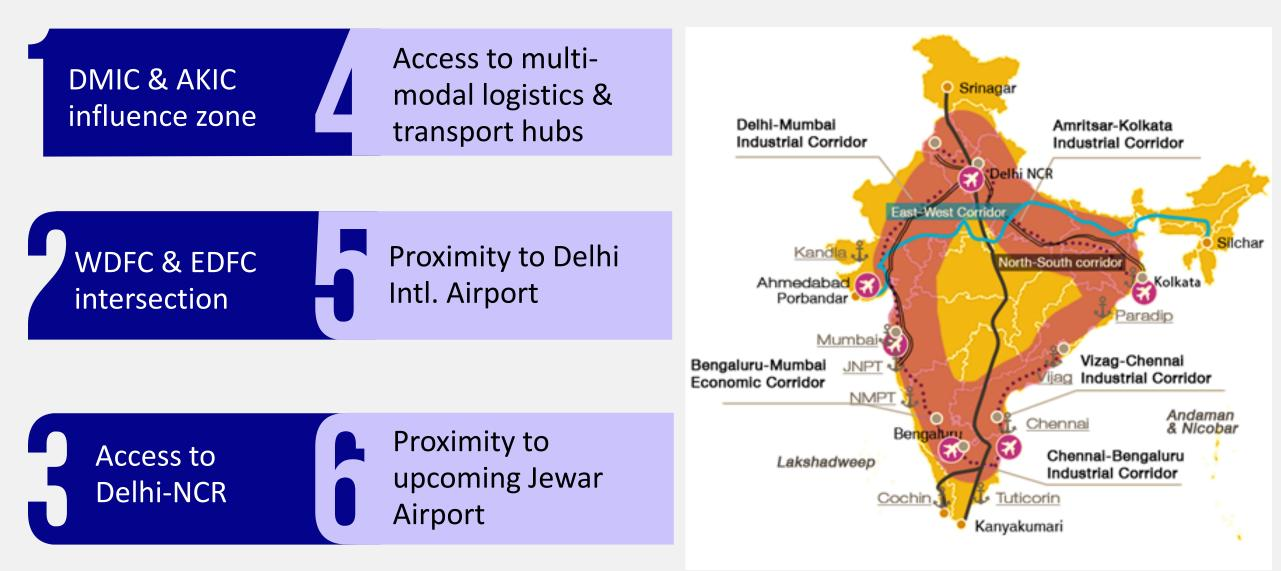
**Major Policies** 

Electronics System Design & Manufacturing Overview

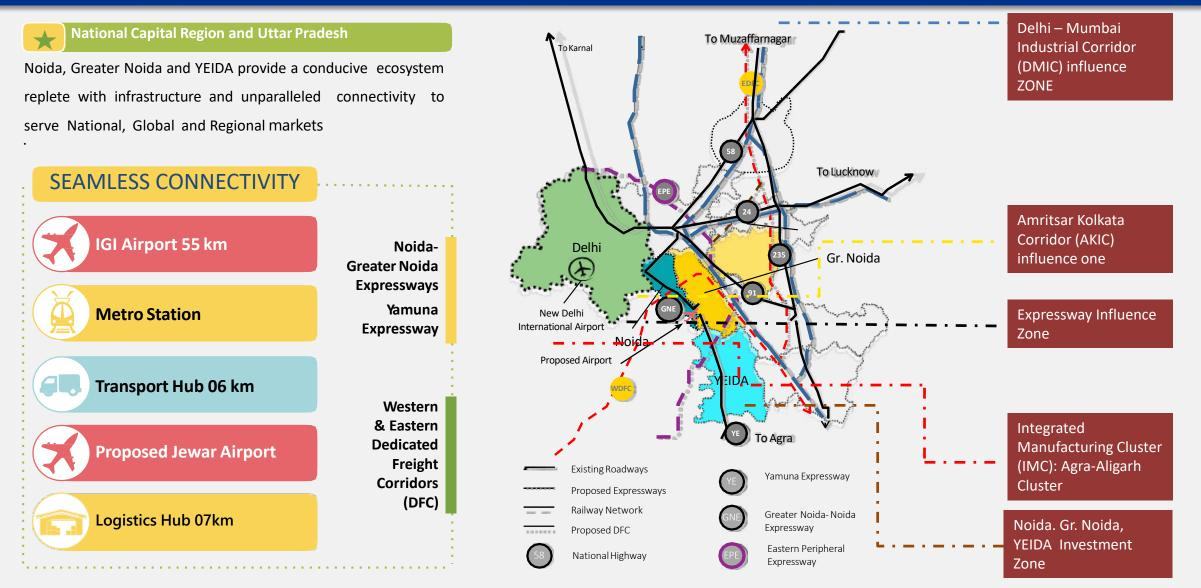
### Powering New India with it's prowess......



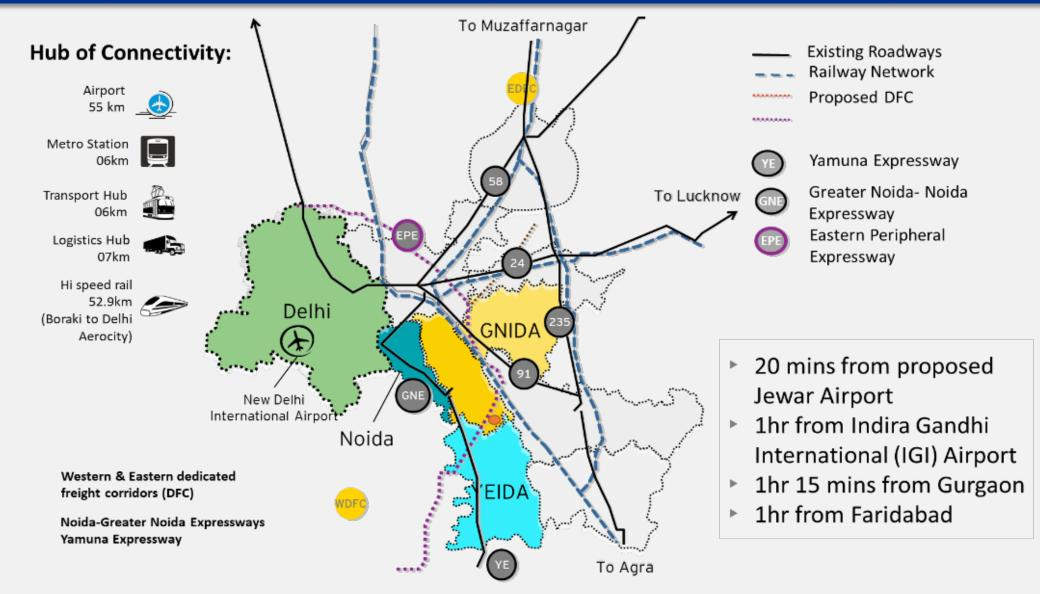
# Advantage Uttar Pradesh: UP Sub-region of National Capital Region (NCR)



### Advantage Uttar Pradesh: Sub-region of National Capital Region



# Advantage Uttar Pradesh: Sub-region of National Capital Region

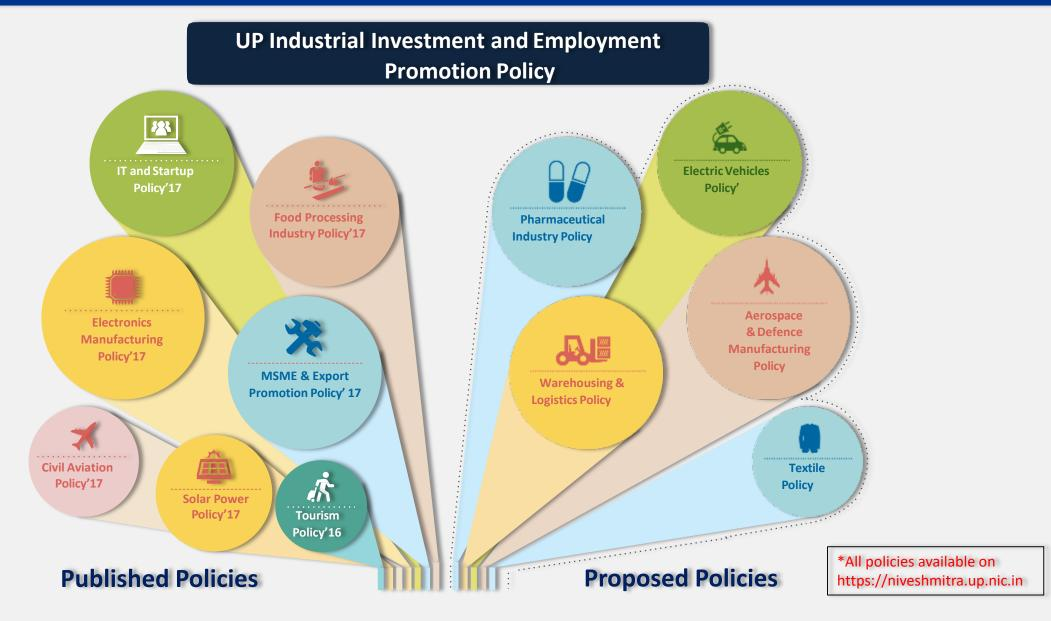


### Advantage Uttar Pradesh

**Major Policies Overview** 

Electronics System Design & Manufacturing Overview

### UP: Policy Overview: Dynamic Business Environment



### UP Industrial Investment and Employment Promotion Policy-2017

#### VISION

To establish Uttar Pradesh as a nationally & internationally

acclaimed investment destination





#### **INCENTIVES**

- Stamp Duty Exemption Upto 100%
- EPF Reimbursement facility to the extent of 50% of employer's contribution
- Reimbursement of SGST upto 90%
- Capital & infrastructure interest subsidy to the extent of 5% per annum
- Interest Subsidy to the extent of 5%
  - for 5 years on R&D

- Exemption from electricity duty for 10 vears
- Exemption from Mandi Fee for 5 years
- Reimbursement of GST paid on purchase of plant & machinery for industries where input tax credit has not been allowed
- 10% additional EPF Reimbursement



### Investment Opportunity for MSME in Uttar Pradesh





### Uttar Pradesh MSME Policy 2017



#### VISION

- To attain annual growth of 15% in MSME sector, by targeting increase in capital investment, establishment of new enterprises and presenting the state as ideal destination for MSME investments;
- To increase employment rate to 15% per annum under MSME sector;
- Increase investments, employment and per capita income of people of the state;
- Ensure balanced, sustainable and inclusive economic development by special focus on development of backward regions.

Reimbursement @ 5% p.a. for first 5 years, limited to USD 72,000 p.a. per unit for MSME & Large units while 10 Mn for Mega units

EPF Reimbursement Facility to the Extent of 100% of **Employer's Contribution** 


Stamp Duty Exemption upto **100%**, **SGST** reimbursement

upto **@90%** 

Reimbursement of GST paid on plant & building material and other goods for enterprises where In-put Tax Credit has not been allowed Exemption from Mandi Fee for 5 Years

Interest Subsidy - @5% for 5 years on R&D,

Exemption from Electricity Duty for **5 Years** 

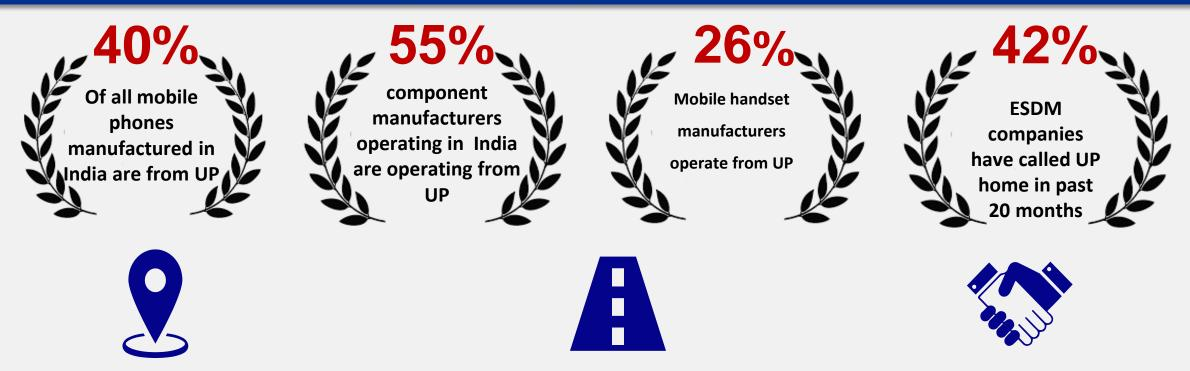


Advantage Uttar Pradesh

**Major Policies** 

Electronics System Design & Manufacturing Overview

### Electronics Manufacturing: Advantage Uttar Pradesh



- Samsung India operating for more than 20 Years
- Semiconductor designing firm like
   FreeScale & ST microelectronics are operating in Noida
- In the last 2 years, GoUP has received over USD 1.7 Bn investment proposals in ESDM sector
- Greater Noida and Yamuna Expressway region are the emerging hubs for Electronics Manufacturing in UP
- Global Presence of ESDM companies like China, Korea, Taiwan etc.
- Building complete value chain for Mobile manufacturing in Greater Noida region

# **UP ELECTRONICS MANUFACTURING POLICY-2017**

UP EMP'2017 marks entire notified area of NOIDA/GNOIDA/YEIDA as EMZ with state of the art support infrastructure, the area is poised to become one of the largest EMZ hub of India.

#### **INCENTIVES**

#### **CAPITAL SUBSIDY**

- Capital subsidy of 15% on Fixed capital other than land
- Capital subsidy up to USD 21.6 Mn On case to case basis for investment over USD 28.8 Mn.

#### **INTEREST SUBSIDY**

• 5% per annum for a period of 7 years maximum up to USD 1.02 Mn

#### STAMP DUTY

• 100% exemption of stamp duty on purchase/lease of land for establishment of individual ESDM & EMC/ESDM Parks

#### PATENTS

- Reimbursement upto 100% for filing patents
- Up to USD 7200 domestic patents and
- USD 14500 for international patents

#### SGST

• 100% State GST reimbursement subjected to max of 100% Fixed Capital Investment other than land

#### OTHERS

- 25% land rebate on prevailing sector rates to be provided through state budget
- Floor Area Ratio (FAR): 3.0 + 1.0 (purchasable) floor area ratio
- 30% FAR for welfare facilities



### Existing Ecosystem - Mobile Manufacturing

Mobile Handset manufacturing companies like Samsung, LG, OPPO Mobiles, VIVO, Lava, Intex, Dixon Technologies etc.



Adapter/ChargermanufacturingcompanieslikeHGD,Hipad,Salcomp,UKBElectronicsetc.

Headset manufacturing units

U.K.B. Electronics, Kingbell

Technology,

Radish

	$\bigcirc$
	$\leq$
<b>N</b>	$\bigcirc$

**Battery Packs** manufacturing **units** like **Graviti**, **Hipad**, Sunwoda, TMB etc. MOBILEPHONE



SUNWODA

G

\$5

**USB Cable** manufacturing units like **Mandeep Cable**, Noida Electronics, **U.K.B** Electronics etc.





FABEIA

Haier

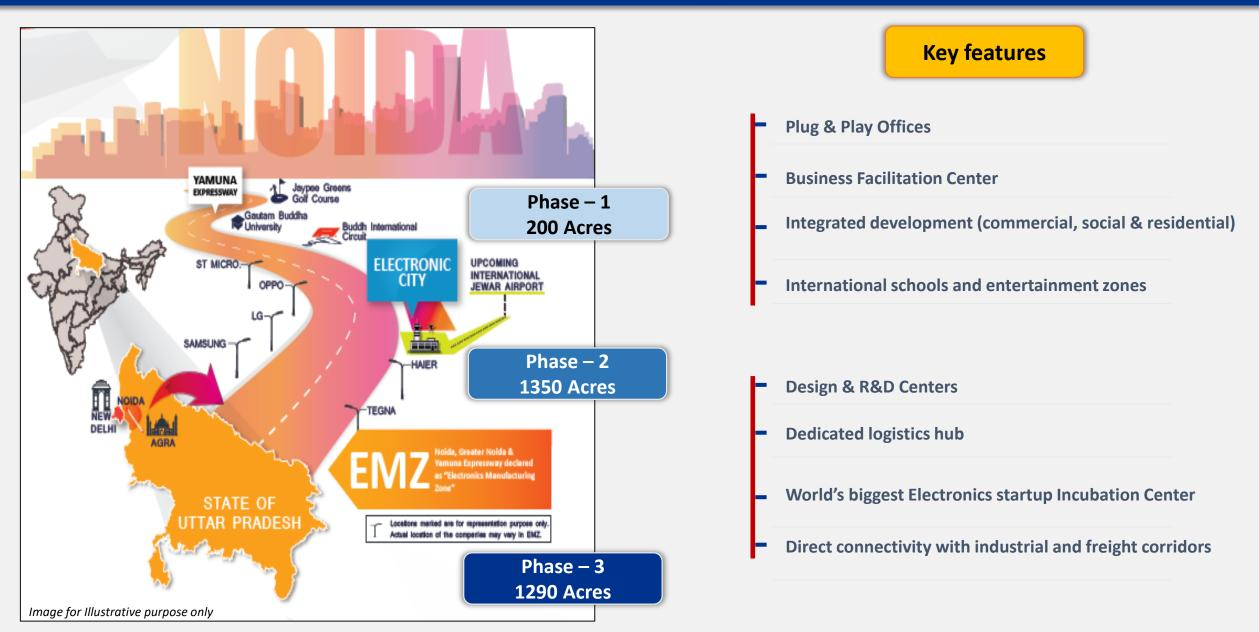


like

etc.

Cutting edge technologylikeWaferDesigningbySTMicroelectronics

### India's First ever dedicated Electronics City



# Case Study Samsung - World's largest mobile manufacturing unit



MoU worth USD 69.33 Mn signed



Land allotted and

Project ready for

**Ground Breaking** 



All necessary clearances provided



22 km 50MW load electricity line charged – largest connection in the state 5 July 2019 Project inaugurated

### Case Study



- Established in Greater Noida in year 1997
- Started with investment of USD 70.1 Mn in 47 acre area
- Annual production: 2.4 Mn Refrigerators, 1.4 Mn washing machines, and 0.6 Mn ACs and Microwaves each
- Turnover including export: over USD 2253.8



- Honda Cars India Ltd (HCIL) established in Greater Noida in 1995
- Initial investment of over USD 63 Mn
- Current Investment USD 1094 Mn
- Capacity expanded from 30,000 to 100,000 units as of 2008

#### Mn

### Comparison of Electronics Policy with other Indian States

States Incentives	Uttar Pradesh	Andhra Pradesh	Punjab	Maharashtra
Capital Subsidy	<ul> <li>Capital subsidy of 15% on Fixed capital other than land</li> <li>Capital subsidy up to USD 21.6 Mn on case to case basis for investment over USD 28.8 Mn</li> </ul>	<ul> <li>25% Capital Expenditure subsidy</li> <li>under the M-SIPS scheme of GOI.</li> </ul>	▪ NA	■ NA
Interest Subsidy	<ul> <li>5% per annum for a period of 7 years maximum up to USD 1.02 Mn</li> </ul>	<ul> <li>3% with max. USD 35,000 for 5 years</li> </ul>	■ NA	<ul> <li>5% per annum</li> </ul>
SGST	<ul> <li>100% State GST reimbursement subjected to max of 100% Fixed Capital Investment other than land</li> </ul>	• 100%	<ul> <li>VAT &amp; CST incentives for new Units with Fixed Capital Investment of above USD 3.6 Mn</li> </ul>	<ul> <li>100% on Net SGST</li> </ul>
Land rebate	<ul> <li>25% Land rebate on prevailing sector rate</li> <li>FAR: Allowed 3.0 + 1.0 (Purchasable)</li> <li>Up to 30% of total FAR Dormitories and Welfare Facilities for min 50 Acres of land</li> </ul>	<ul> <li>25% up to USD 14,000 / Acre</li> </ul>	■ NA	• NA
Stamp duty Exemption	<ul> <li>100% Exemption on 1st Transaction</li> <li>50% on 2nd Transaction</li> </ul>	<ul> <li>100% and 50% on 1st and 2nd transactions</li> </ul>	<ul> <li>100% exemption on FCI above USD 14 Mn</li> </ul>	<ul> <li>100% on 1st transactions</li> </ul>
EPF & ESIC reimbursement	<ul> <li>Only Case to Case basis</li> </ul>	• NA	■ NA	• NA
Patent Filing reimbursement	<ul> <li>100% of actual filing cost Maximum up to</li> <li>USD 7200 for Domestic Maximum</li> <li>USD 14500 for International</li> </ul>	<ul> <li>USD 7,200 And USD 14,500 for domestic and international respectively</li> </ul>	■ NA	• NA

# Greater Noida Comparative Advantage

### UP(Gr. Noida)



Access to **418.4 Mn population** in 6 states within the radius of 300 kms



Labour cost (highly-skilled) is USD133/month



15% Capital Subsidy and 25% land rebate



**USD 36.6 Mn** training cost reimbursement to each unit

Andhra Pradesh

Access to **216.9 Mn population** in 4 states within the radius of 300 kms

Labour cost (highly-skilled) is
USD160/month

25% Investment Subsidy

Not available

# Timely clearances through Single Window System

Application	Timeline
Property Registration	1 Day
Power Connection	15 days
NOC from Fire Department	15 days
Initial Inspection of High / Extra High Voltage Installation	15 days
Building Plan Approval	30 days
Labour law related registrations	30 days

More than 35,000 industrial applications

received through Single Window Portal

More than 25,000 NOCs issued online

#### **Single Window Clearance:** Ranked amongst the Top 5 Single Windows in the country



Access at <a href="http://niveshmitra.up.nic.in/">http://niveshmitra.up.nic.in/</a>



# Thank You

For queries, please write to us at

avinash.kumar@ias.nic.in

missiondirectorate@upempolicy.in

Slab Rates

(Exclusive of State Incentives)

Land in Sqm.	Plot Area in Sqm.	Allotment Rate per Sqm. (USD*)	Total Cost of Plots (USD*)
Up to	4,000	158	0.63
Addition to 4,000 sqm to 8,000 sqm	4,000	136	0.54
Addition to 8,000 sqm to 20,000 sqm	12,000	114	1.36
Addition to 20,000 sqm to 40,000 sqm	20,000	92	1.84
Addition to 40,000 sqm to 80,000 sqm	40,000	74	2.96
Addition to 80,000 sqm	1,42,600	57	8.12

\* Rounded off to rates as on 6th April 2019

Slab Rates

(Exclusive of State Incentives)

Land in Sqm.	Plot Area in Sqm.	Allotment Rate per Sqm. (USD*)	Total Cost of Plots (USD Mn*)
Allotment for 5 Acres	20,235	128.10	2.60
Allotment for 10 Acres	40,470	110.40	4.50
Allotment for 20 Acres	80,940	92.70	7.50
Allotment for 50 Acres	2,02,350	71.70	14.50
Allotment for 100 Acres	4,04,700	64.65	26.20
Allotment for 110 Acres	4,45,170	64.05	28.50
Allotment for 120 Acres	4,85,640	63.45	30.80
Allotment for 130 Acres	5,26,110	63.00	33.20
Allotment for 140 Acres	5,66,580	62.70	35.50
Allotment for 150 Acres	6,07,050	62.25	37.80

# Utility Rates - Electricity & Water Supply in Greater Noida Region

#### **Electricity Connection Charges:**

- Security Deposit: USD 29 per KVA
- System Loading: USD 14.67 per KVA

(Note: Service charges additional for laying of cables)

Electricity Usage Charges:	<b>Demand Charges</b> (Per KVA per month)	Energy Usage Charges (KVAH)	
11 KVA Line	USD 3.67	USD 0.098	
33 KVA Line	USD 3.52	USD 0.094	

(Note: Additional Surcharge @6%)

### Water Supply

Electricity

- 10001 Sq. mtr to 5 Acres : USD 118 per month
- 5 Acres to 15 Acres: USD 23 per month
- 15 Acres to 25 Acres : USD 34 per month
- 25 Acres to 50 Acres : USD 46 per month
- ► 50 Acres + : USD 58 per month

26

Slab Rates

(Exclusive of State Incentives)

Land in Sqm.	Plot Area in Sqm.	Rate (USD per sq.m.)	Total cost of plots (USD Mn)
Up to	4,000	90.51	0.36
Addition to 4,000 sqm to 8,000 sqm	4,000	77.15	0.30
Addition to 8,000 sqm to 20,000 sqm	12,000	65.28	0.78
Addition to 20,000 sqm to 40,000 sqm	20,000	59.35	1.18
Addition to 40,000 sqm to 80,000 sqm	40,000	57.16	2.28
Addition to 80,000 sqm	1,42,600	54.90	7.81

\* Rounded off to rates as on 6th April 2019

# Utility Rates - Electricity & Water Supply in Yamuna Express way Region

Substations Capacity	
220/mm KV – 1, 33/11 KV - 5	
	(Note: Service charges additional for laying of cables)
Electricity Price (\$/kwh)	
USD 0.11/- per unit	

Electricity

### Water Supply

Yet to be decided (Rates are expected to be almost same as that of the

near by areas)